

Winter Wonderland 2022 National Convention Indianapolis, IN

September 1-4, 2022



Welcome to our winter wonderland!

All I can say is shew, about time, right? Thank you all for hanging in there, as this has been a long time coming. The upside is we will get to celebrate our Fiftieth Anniversary at the same time!

As we prepare for your chilly arrival, we certainly hope you are looking forward to enjoying yourselves as much as we are. We have exciting exhibits planned, as well as giving you some great door prizes. We will have an abundance of round tables for you to choose from, and the sales room will be bursting at the seams with all sorts of goodies.

There are whimsical workshops planned, not to mention a tremendous Thursday night project. Houseparty helper and auction items abound, and there will be somewhere around a gazillion garage sale items waiting to be bought. And don't forget about the tote bag favors, and the charming centerpieces.

Whatever you gravitate to, please gravitate to our winter wonderland in Indianapolis in August 2022. We can't wait to see you in Indy, face to face, in person!

From the Committee



Code of Ethics and Cancellation Form



NAME has learned from past experience that certain regulations must be adhered to in order that all registrants are treated fairly and can enjoy the benefits of the Houseparty. The following are rules by which every registrant must abide:

- 1. Your Houseparty registration is non-transferable. If for some reason you are unable to attend you may either (a) contact the NAME Office regarding your cancellation (please use the form below) & a refund (less \$40) will be made if the office is notified before **July 15, 2022**, or (b) If you wish to stay registered but can't attend, make arrangements with the Registration Chairman to receive your Souvenirs, Tote Bag, & Souvenir Book by mail.
- 2. You may not lend your badge to anyone for any reason.
- 3. No one other than authorized Houseparty Dealers may sell merchandise at any time on Houseparty premises.

Failure to abide by these rules can seriously affect your opportunity to attend future NAME Conventions/Houseparties.

Neither the National Association of Miniature Enthusiasts, its officers, members, agents or assignees, nor the Houseparty Steering Committee, jointly or severally, shall be responsible for loss of goods, merchandise displays or other accouterments which may result from fire, flood, theft, vandalism, Acts of God or any action which may occur before, during or after the Convention/Houseparty. Participants are hereby advised that the National Association of Miniature Enthusiasts and its designated authorities do not and will not carry insurance to cover damage or loss which may be sustained by participants, participants' personnel and/or guests.

Winter Wonderland
2022 INDIANAPOLIS CONVENTION CANCELLATION FORM
Postmark deadline July 15, 2022

Name______Email____
Address______Phone (____)

City_____State_____Zip___

ALL Registered Activities (include Workshops, Luncheons, Tours & if you've volunteered or signed up for things such as Swaps, Exhibits, etc):

Please mail form to: NAME 2022 Indianapolis Convention CANCELLATION • PO Box 69 • Carmel, IN 46082



Convention/Houseparty Information



These definitions are provided to explain NAME Convention/Houseparty Terminology and the activities available.

Academy of Honor (AOH)

Recognizes those members of NAME whose talent, leadership and achievements have helped determine and preserve the art of miniatures.

Annual Business Meeting

As authorized by NAME Bylaws, the primary purpose of the Annual National Convention is to hold the annual meeting of its members. Its function is to provide a forum to conduct NAME business by bringing together NAME Officers, Board Members, Club Presidents, State Reps, Regional Coordinators and Members. All NAME members are invited to attend. If they are not registered for the Convention, they must present a current membership card. All members have an equal vote. The results of the election of officers are announced every two years. Changes in the NAME Bylaws are voted on annually, if such changes are proposed. The President of the Association chairs the Business Meeting.

Auction

An auction of special items donated to NAME with all proceeds going to NAME. This is held in the evening.

Banquet

This is the main formal meal, served on Saturday evening. Door Prizes and Houseparty Helpers are drawn and Table Favors and Table Exchange gifts are exchanged.

Centerpiece

All tables at all meal functions feature a centerpiece. These are miniature scenes, depicting the Convention theme, which various NAME members have created. There is a drawing at the Sunday Brunch and a winner at each table receives the centerpiece.

Club Presidents Meeting

A meeting is held for any Club President or Club representative to allow our Clubs an opportunity to share ideas and discuss solutions to problems.

Convention Badge

Your name badge must be worn at all convention functions. You may not lend your badge to anyone for any reason. If you leave the hotel for anything other than a Convention function, please remove your badge. It's a sure sign you are a tourist with money in your pocket.

Door Prize

Door Prizes are miniature items donated by registrants. They are valued from \$10.00 to \$50.00. Door Prizes are given at meal functions by a drawing of table seat number. If you donate one, turn it in at the Registration Area. They should be boxed, but unwrapped.

Exhibit Room

A Convention highlight is a wonderful display of miniatures that have been brought by the registrants to share with everyone attending. Exhibit hours are listed in the Schedule of Events.

First Timers Meeting

A meeting held for all those attending their first Convention to introduce these registrants to the terminology of the Convention and to answer any questions.

Garage Sale

This is a typical garage sale of miniature items donated to NAME. There will be bargains galore, so arrive early!! Please be courteous to other shoppers. No hoarding a large number of items to sort through in a corner of the room later.

Gold Star Volunteers

This is a program that allows attendees to volunteer their time to assist the various committees at the Convention. Volunteers who work for at least two hours at the Convention receive a Gold Star Volunteer pin.

Hospitality Room

A room is setup for the registrants to stop by and chat with other registrants. The hours of the Hospitality Room are listed on the Schedule of Events. Special activities, exclusive to the Hospitality Room, will be provided.

Hostess/Host

Registrants sign up ahead of time to be a hostess or host at meal functions. They have specific duties such as putting the centerpiece and souvenirs on the table at each meal function, overseeing the signin sheet, introducing the guests to each other, making the guests feel welcome, etc. It is best to have attended a NAME Convention at least once before you sign up to be a Hostess/Host.

Houseparty Helpers

Houseparty Helpers are donated items valued at \$150 or more. Raffle tickets are sold and the proceeds will be used to defray Convention expenses. Purchase your tickets and place them in the box for the item you would like to win. One ticket is chosen from each container and that person wins that Helper. Helpful Hint: Pre-printed return address labels are very helpful when putting your name on the Houseparty Helper tickets and on the sign-up sheet at meal functions.

Meal Functions

All meals on the Schedule of Events, with the exception of the Theme Luncheons/Dinners or meals served on the Tours, are included in the registration fee.

NAME Evening With Friends

This is a NAME fundraiser usually held on Wednesday evening. There are usually refreshments, could have entertainment, a possible auction of special items and a small gift is presented. Each "GALA" is different based on the theme of the Convention. You must pre-register for one of the limited spaces available at an additional fee.

No Host Cocktail Party

A cash bar cocktail party held prior to the banquet on Saturday evening. It gives you an opportunity to visit with other guests and view those registrants who choose to wear theme-related costumes.

Pre-Convention Workshops

One, two or three-day workshops are given by instructors on Monday, Tuesday and Wednesday preceding the Convention. They are limited in number of participants and you must pre-register for these workshops. A list of these workshops is included in your registration packet. These workshops fill up quickly and are filled on a first come, first served basis according to registration form arrival. First-day arrivals (all those received on or before a specified date regardless of order received) will be registered first. Those arriving the following day will be second-day and processed next, etc. If there are more firstday arrivals than space will allow, those registrations will go to a lottery. If your first choice is full and you have indicated other choices, you will be registered in your next choice if space is available. Fee adjustments will be made if necessary. If you are placed on a waiting list, your check will be held. If you do not get into the wait-listed workshop, your check will be returned following the Convention. A fee is charged for Pre-Convention Workshops. If there are any openings remaining in these workshops, they will be filled at the Convention.

Regional Meetings

Members from each region get together with their Regional Coordinator and State Representatives to make plans for the coming year. A report of the previous year is also given. This is a wonderful opportunity to have input into the events and projects planned for your region. And is a way of showing your Regional Coordinator and State Reps that they have your support.

Registered Workshops

Workshops are given by instructors on Thursday and Friday during the Convention and are usually 4 hr or less. The number of participants is limited and you must pre-register for these workshops. A list of the workshops is included in your registration packet. Please see "Pre-Convention Workshops" for an explanation of how the workshops are filled. A fee is charged for Registered Workshops. If there are any openings remaining in these workshops, they will be filled at the Convention.

Registration at the Convention

When registrants arrive at the Convention/HP, they need to report to the Registration area to pick up their packet of information, name tag, tote bag and souvenir book. Registrants will also sign up for table seating for the meal functions if they have opted not to be pre-seated. The Schedule of Events lists the frequent hours the Registration area is open. This is the best time to drop off Door Prizes, Houseparty Helpers, Auction and Garage Sale items.

Roundtable Workshops

Instructors will offer hands-on workshops in small groups in the roundtable workshop room. Kits are sold for \$5 or less to complete the workshop, which should take 30 minutes or less. Pre-sales for Roundtable kits are held prior to the workshop session, and remaining kits are sold in the workshop room. These workshops are listed in the Souvenir Book and a separate list is provided in the registration packet you will receive at the Convention. Finished Kits will be on display near the registration area during registration hours.

Mega Roundtable Workshops

Instructors will offer hands-on workshops in small groups in the roundtable workshop room. Kits are sold for \$10 or less and the workshop should take two hours or less to complete. Pre-sales for Mega Roundtable kits are held prior to the workshop session, and remaining kits are sold in the workshop room. These workshops are listed in the Souvenir Book and a separate list is provided in the registration packet you will receive at the Convention. Finished kits will be on display near the registration area during registration hours.

Sales Room

Selected dealers with a variety of miniature merchandise at various prices. The hours of the Sales Room are listed on the Schedule of Events.

Souvenirs

These are specially made gifts for each Convention registrant. Souvenirs are limited editions and made only for this Convention. They are presented at the meal functions. Registrants are not to open souvenirs until an announcement is made to do so, then everyone opens them at the same time.

Souvenir Book

A book printed especially for the Convention containing the Convention Schedule of Events, a list of the workshops and items related to the Convention theme. The Souvenir Book is a nice addition to a miniature library.

Table Exchange Gifts

Many registrants make or buy one gift valued at approximately \$10 to \$15 to exchange with another person at their table who(se) also brought a gift. This is an optional, but popular, tradition for the Saturday Night Banquet. Table Exchanges should be gift wrapped (include your name/contact info inside).

Table Favors

There will be eight attendees at each table. Many registrants make or buy seven small gifts, valued at approximately \$5, to present to their table companions at the Saturday Night Banquet. This is entirely optional, but most guests do elect to participate. It is fun if the Table Favors are theme related and wrapped as a gift (include your name/contact info inside).

Theme Luncheons

These are luncheons at which an artisan will present a demonstration or lecture on a specific subject. The number of participants is limited and you must pre-register for these luncheons. A list of these Luncheons is included in your registration packet. Please see "Pre-Convention Workshops" for an explanation of how the luncheons are filled. A fee is charged for Theme Luncheons. If there are any openings remaining in the Theme Luncheons, they will be filled at the Convention.

Tote Bags

At registration you will receive a Tote Bag of miniature favors donated by NAME Clubs and individual members. Donations are normally a sufficient quantity to give one per attendee, although any quantity is greatly appreciated. Not everyone will get the same Tote Bag Favors, but the distribution will be pretty equal. If you wish to donate Tote Bag Favors, there is a form available in your registration packet.



Schedule

Winter Wonderland
NAME NATIONAL 2022
50TH ANNIVERSARY
Indianapolis, IN
SEPTIMBER 1-4

(Tentative)

Sunday Evening, August 28, 2022

7:00 pm - 8:00 pm Registration

Monday. August 29, 2022

7:00 am - 9:00 am	Registration
7:30 am - 8:00 am	Pre-Convention Workshop Set-up
8:00 am - 5:00 pm	Pre-Convention Workshops
8:00 am - 5:00 pm	Board Meeting
5:30 pm - 7:00 pm	Registration

Tuesday, August 30, 2022

7:00 am - 9:00 am	Registration
7:30 am - 8:00 am	Pre-Convention Workshop Set-up
8:00 am - 5:00 pm	Pre-Convention Workshops
8:00 am - 5:00 pm	Board Meeting
5:00 pm - 6:30 pm	Registration
5:30 pm - 6:15 pm	Silent Auction
6:30 pm - 9:00 pm	RC/SR Meeting

Wednesday, August 31, 2022

7:00 am - 9:00 am	Registration
7:30 am - 8:00 am	Pre-Convention Workshop Set-up
8:00 am - 5:00 pm	Pre-Convention Workshops
7:00 am - 7:00 pm	Sales Room Set-up; Dealers only
·	Registration in Sales Room
8:00 am - 7:00 pm	Houseparty Helper set up
8:00 am - 7:00 pm	Exhibit Room Set up
11:00 am 4:00 pm	NAME Museum Open House -
·	No Transportation Provided
5:00 pm - 6:30 pm	Registration
5:30 pm - 6:15 pm	Silent Auction
7:00 pm - 9:00 pm	Golden Anniversary Gala

Thursday. September 1. 2022

7:00 am - 7:30 am	First-timer Meeting
7:00 am - 9:00 am	Registration
7:00 am - 10:30 am	Sales Room Set-up; Dealers only
7:00 am - 10:30 am	Exhibit Room Set Up
7:00 am - 7:30 am	Registered Workshop Set-up
7:30 am - 11:30 am	Registered Workshops
9:00 am - 11:00 am	Hospitality Room Staffed
10:00 am – 11:15 am	Club Presidents Meeting
11:30 am – Noon	Table Host / Hostess Meeting
Noon – 1:30 pm	Opening Luncheon
2:00 pm - 5:00 pm	Sales Room/
	Houseparty Helpers Open
2:00 pm - 5:00 pm	Hospitality Room Staffed
3:00 pm - 5:00 pm	Exhibit Room Open
5:00 pm - 6:00 pm	Free for Dinner

Thursday, September 1, 2022 (Continued)

6:00 pm - 6:20 pm	Roundtable Set-up
6:20 pm - 6:45 pm	Roundtable Sales
6:45 pm 6:55 pm	Clear Roundtable Room
6:55 pm - 7;10 pm	Mega Roundtable Set-up
7:10 pm - 7:30 pm	Mega Roundtable Sales
7:30 pm - 8:00 pm	Roundtable & Mega Workshops
8:00 pm ??	Thursday Evening Workshop

Friday, September 2, 2022

7:00 am 5:00 pm	Garage Sale Set up
7:00 am - 7:30 am	Registered Workshop Set-up
7:30 am - 11:30 am	Registered Workshops
9:00 am - 11:00 am	Hospitality Room Staffed
9:00 am - 11:00 am	Exhibit Room Open
Noon – 1:30 pm	Theme Luncheons
2:00 pm - 5:00 pm	Sales Room/Houseparty Helpers
	Open
2:00 pm - 4:30 pm	Exhibit Room Open
2:00 pm - 5:00 pm	Hospitality Room Staffed
5:00 pm 5:30 pm	Home Improvement Seminars
5:00 pm - 5:30 pm	Future HP/Convention Chair
	Meeting
5:30 pm - 6:45 pm	Garage Sale
7:00 pm - 8:15 pm	AOH/Life Member Reception
8:15 pm - 8:30 pm	Auction Preview/ Silent Auction
-	Starts
8:30 pm 10:00 pm	Auction/Silent & Live Auction

Registration - During these hours the Committee will accept: Sign-ups for Gold Star Volunteers, table seating and will receive items for Auction, Door Prizes, Houseparty Helpers, Charity Items, Garage sale and Mini Swaps.

- The Hospitality Room will be open all day but staffed only during the times noted on the schedule.
- The Sales Room will be unlocked approximately 30 minutes before opening for dealers only.

(Saturday/Sunday Schedule – Next Page)



Schedule

(Continued)



Saturday. September 3. 2022

7:00 am 8:30 am 8:30 am - 9:30 am 10:00 am - Noon 12:15 pm 1:45 pm 2:00 pm 5:00 pm 2:00 pm 5:00 pm 2:00 pm 5:00 pm	Exhibit Room Camera Time Regional Meetings NAME Business Meeting Theme Luncheons Sales Room Open (Public Day) Houseparty Helpers Open Youth Activity - Open to Public (See Note Below)
2:00 pm - 4:300 pm	Exhibit Room Open (Public Day)
2:00 pm 4:30 pm	Hospitality Room Open
4:00 pm - 5:00 pm	Mini Swap Pick up
4:00 pm - 5:00 pm	Gold Star Pin Pick up
4:30 pm - 5:30 pm	Early Exhibit Room Pick up
5:15 pm - 5:45 pm	Home Improvement Seminars
5:15 pm - 5:45 pm	Dealer Meeting
6:00 pm - 7:00 pm	No-Host Cocktail Party
6:30 pm - 7:00 pm	Table Host / Hostess Meeting
7:00 pm - 10:00 pm	Banquet & Houseparty Helper Drawing

Sunday, September 4, 2022

7:00 am - 9:00 am	Board Meeting
8:30 am - 9:00 am	Table Host / Hostess Meeting
9:00 am - 11:00 am	Closing Brunch
11:00 am 11:30 am	Sales Room Open (Dealers Only)
11:00 am - 3:00 pm	Exhibit Room Open (Public Day)
11:30 am 3:00 pm	Sales Room Open (Public Day)
11:30 am 3:00 pm	Youth Activity - Open to Public
	(See Note Below)
3:30 pm 5:00 pm	Pick-up Exhibits
3:30 pm - 6:00 pm	Sales Room Break down;

Youth Activity is open to youth ages 5 – 12. If under age 12 must have parent or guardian present.

Here's a handy place to keep track of your forms:

My Tear Sheet Record	
Did I Send It?	Date Sent
Forms sent to:	
NAME	
PO Box 69	
Carmel, IN 46082	
Pre-Convention Workshop Form	
Registered Workshop Form	
Theme Luncheon Form	
Our Golden Gala Form	
Thursday Evening Workshop	
Forms sent to each Committee Chairperson (NTHE NAME OFFICE!)	ЮТ ТО
Advanced Table Seating Form	
Auction Form	
Door Prize Form	
Exhibits Form	
Garage Sale Form	
Gold Star Volunteer Form	
Host/Hostess Form	
Houseparty Helpers Form	
Mini Swap Form	
Roundtable & Mega Roundtable	
Instructor Application & Sample	
Souvenir Book Ad Form	
Souvenir Book Special Form	
Tote Bags Form	



Dealer List

2022 National Convention Indianapolis, IN September 1-4, 2022



Acquisto Silver

Pete Acquisto Queen Creek, AZ <u>minisilver@aol.com</u> www.acquistosilver.com

BB Miniatures

Anne Miller Indianapolis, IN Amiller33@mac.com www.BBMiniature/shop/etsy.com

Betinha Murta Miniatures Inc.

Betinha Murta Orlando, FL elizabeth_murta@yahoo.com www.etsy.com/shop/betinhamurtaminis

by Rachelle

Rachelle Spiegel Plainview, NY <u>byrachelle@mindspring.com</u> <u>www.byrachelle.com</u>

Carl's Miniatures

Carl Bronsdon Seattle, WA csbronsdon@aol.com

Carolyn McVicker

Carolyn McVicker Dillard, GA Marycmcvicker@gmail.com www.carolynmcvicker.com

Cindy's Minis

Cindy McDaniel Pendleton, IN <u>cindymcdaniel@hotmail.com</u>

Exceptional!

Lynn Yeager & Nancy Weith St. Louis, MO queenlhy@hotmail.com or gnlinc@aol.com

Fern Vasi Dolls

Fern Vasi Newport Beach, CA <u>fernvasidolls@yahoo.com</u>

Ginger Landon-Siegel

Ginger Landon-Siegel
New York, NY
Ging360@gmail.com
www.gingerlandsiegel.weebly.com

Grapevine

Charrita Teague
Paris, TN
charritateague@bellsouth.net
www.grapevineminiatures.net

JoAnne Roberts

JoAnne Roberts Emmaus, PA jorobminidolls@aol.com

Level Land Dolls & Miniatures

Winifred Holloway Chattanooga, TN Winifred16@gmail.com

mh barrett

Mary Barrett Powell, OH 43065 Artist1118@aol.com

Mini Cousins Miniatures

Kim Carlson & Ann NcNeil Marstons Mills, MA minicousinsminiatures@gmail.com www.etsy.com/shop/minicousins

Mini Designs by Loft

Linda Tulchinsky Orlando, FL <u>akaloft@aol.com</u>

mini-gems

Barbara Ann Meyer Chicago, IL <u>barbaraswee@aol.com</u> <u>www.mini-gems.com</u>

Mini Mansions

Ruth Blakeman Owensboro, KY Ruth.miniman@icloud.com www.minimansions.com

Mini Minutia

Tina MacDonald
Edmonton, Canada
tina@camacdonald.com
www.etsy.com/ca/shop/MiniMinutia
www.miniminutia.com

Mini Things

Becky Lipscomb Chattanooga, TN Realmag1945@gmail.com

Miniature Dreams

Bonnie Helterhoff Lakeland, FL helterhoffb@yahoo.com

Miniature Wishes by Linda

Linda Farris Muncie, IN <u>lindajfarris@comcast.net</u>

NAME

<u>name@miniatures.org</u> <u>www.miniatures.org</u>

Norman's Country Creek

Kristie Norman Wabash, IN kristie@normanscountrycreek.com www.normanscountrycreek.com

Pat Boldt Dolls

Pat Boldt McPherson, KS Patboldtdolls@cox.net www.patboldtdolls.com

Purple B Emporium

Bradley L. Meinke Columbia, MO <u>bradleylouismeinke@hotmail.com</u>

Robin Betterley's Miniatures

Taryn & Scott Reece Bangor, ME <u>taryn@robinbetterley.com</u> <u>www.robinbetterley.com</u>

sdk Miniatures LLC

Susan Karatjas Moon Twp, PA <u>susan@sdkminiatures.com</u> www.sdkminiatures.com

Sally Manwell Miniatures

Sally Manwell Liverpool, NY 13088 sallymmini@gmail.com

Shannon Moore

Shannon Moore Wellington, FL sm@shannonsminis.com www.shannonsminis.com

Smaller Than Life

Pete & Pam Boorum Bedford, NH smallife@myfairpoint.net www.smallerthanlife.com

Sue Ann Ketchum

Sue Ann Ketchum Damascus, MD Sheltielover30@gmail.com

TMC-Teresa's Miniature Creations

Teresa M. Callender Naperville, IL minitmc@comcast.net

Tailgate Minis

Claudia Crissey-Baum
Felton, GA
minis@tailgateminis.com
www.etsy.com/shop/TailgateMinis

The Dolls' Cobbler

Sylvia Rountree Berlin, MD Sylvia1930@verizon.net www.dollscobbler.com


The Quarter Source

Karen Benson
Jupiter, FL
KBMini@aol.com
www.thequartersource.com

Tom Walden Furniture

Tom Walden
Palm Bay, FL
sales@tomwalden.name
www.tomwalden.name

Golden Anniversary Gala!





Desserts, lively entertainment, and a great time making mini more golden memories is sure to be had! A special raffle and silent auction will showcase our past memories, with some unique items that are only available at this special event. You will want to be there as we raise our glasses together to toast NAME!

We can't wait for you to see the golden* pair of souvenirs created by artisan Pete Acquisto especially for this special occasion. When revealed, you will agree that they are fitting of a toast and will be perfect for your 2022 NAME Day memory/shadow box or other scene.

For this Golden Anniversary Gala, two ticket options are offered:

Souvenir: \$125 No souvenir: \$35

Black tie or no tie, come to the Golden Anniversary Gala! Winter Wonderland registrants will have priority sign up through May 6, 2022. The final date to register is June 30, 2022. Details and ticket information will be provided to you prior to the event.

Sign up today by completing the form below with payment (check or credit card information) and mail to:

NAME/Golden Anniversary Gala PO Box 69 Carmel, IN 46082

NO PHONE Registrations WILL BE ACCEPTED. So please, DO NOT call the NAME Office to register.

·	eth Grabau at greta@alumni.iastate.edu 		
	GOLDEN ANNIVERSARY GAL		
Name:			
	State:		_
PHONE: ()_	EMAIL:		-
Select Option:	Souvenir Option at \$125.00 No Souvenir Option at \$35.00		
Make checks payable	e to NAME/Golden Gala. For credit car	d payments, please complete	the following:
VISA MC	Name on Card	 	
Account Number		Expiration	
Signature			

^{*14}K gold plated.

Winter Wonderland - Pre-convention Workshops

3-Day Workshop • Mon Tue & Wed • 8:00 a.m. - 5:00 p.m.









MTW1 - Bramlewood Townhouse by Kristie Norman 1/4" Scale • \$409

1-Day Workshop • Monday 8:00 a.m. - 5:00 p.m.



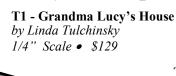


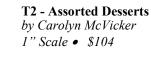
M2 - Baker's Rack w/Assorted Breads & Pastries by Carolyn McVicker 1" Scale • \$124

M1 - Arts & Crafts China Cabinet by Shannon Moore 1" Scale • \$114




















TW1 - Winter Fairy Princes by Linda Farris
1" Scale • \$199

Winter Wonderland - Pre-convention Workshops

1-Day Workshop • Wednesday 8:00 a.m. - 5:00 p.m.



W1 - Snow Queenby JoAnne Roberts
1" Scale ● \$164



W2 - Sewing Chest with Marquetry Quilt Pattern by Pam Boorum 1" Scale• \$104



W3 - Magic of the Drill Press-Beginner by Tom Walden 1" Scale ● \$150



W4 - Furnishing your QS House by Cindy McDaniel 1/4" Scale• \$44



W5 - Thatched Roof Cottage by Sue Ann Ketchum 1/2" or 1/4" Scale ● \$164





Pre-Convention Workshops

August 29 – 31, 2022 Monday (August 29), Tuesday (August 30) and Wednesday (August 31) 8:00 AM – 5:00 PM



Class Fee: \$409

Class Fee: \$114

Class Fee: \$124

Class Fee: \$199

Monday, Tuesday & Wednesday Class

MTW1 – Bramblewood Townhouse by Kristie Norman

The Townhouse is a two-story design, with a built-in corner staircase to get to the second story. The house includes wallpaper, pleated curtains, shingles, pre-built staircase, two lamps, two ceiling lights and LED lighting. The house also includes kitchen/dining room kits, living room kit and both bedroom kits. Very little painting is required for this class. The Townhouse measures 8.5° L x 5° W x 9.5° H. The base measures 11° L x 6.5° W x $7/8^{\circ}$ H

Minimum Skill Level: Intermediate 1/4" scale

Monday Classes

M1 - Arts & Crafts China Cabinet by Shannon Moore

This china cabinet is adapted from one designed by Harvey Ellis while working with Gustav Stickley. It features: legs tapered-at the top and bottom, a wide overhung top, "glass" on both sides, a large door with an arched top, and 3 shelves. This version will be built from pre-cut cherry. Its size is approximately 3" across x 1 ½" deep x 5" high. Although final finish will be done at home due to drying time, the sides will be built in layers in order to sandwich the "glass" between them. This will make it possible to finish the wood without fear of getting it on the "glass".

Minimum Skill Level: Intermediate 1" scale

M2 - Baker's Rack w/Assorted Breads & Pastries by Carolyn McVicker

What better way to celebrate winter than visiting the local bakery shop and indulging in some fresh breads and pastries! Smell the aroma of the freshly bakes breads, rolls and muffins, cupcakes, pastries and cookies. When you've finished enjoying your purchase in the shop, take some home to enjoy later or take some as a gift to surprise a friend or two

Minimum Skill Level: Beginner 1" scale

Tuesday & Wednesday Class

TW1 – Winter Fairy Princess by Linda Farris

An intricate silver, lighted lantern will be the setting for your Fairy Princess. Curls will be added to a wigged Joan Benzel doll and dressed in a lovely silver gown. The gown will be accented with pearls, crystals, snowballs and black ribbons at the wrist. An elaborate pearled collar will frame her face. Silver leaves, pearls and a flower will accent her tiny waist. She will wear a rhinestone crown and have rhinestones around her neckline and down the front of her dress. Her sparkling, glittered wings are decked with tiny sequins, pearls, silver wire and black stones. She will rest on a giant snowball, surrounded with snow covered plants, crystal like spires, snowflakes and mirrors. Two mirrored balls will hang from the top. The outside of your lantern will be finished with sparkling snow, snowflakes and a silver bow. Finished size: $9 \frac{1}{2}$ W x 13 $\frac{1}{2}$ H x 5° D. Box will fit easily under airplane seat.

Minimum Skill Level: All 1" scale

Tuesday Classes

T1 - Grandma Lucy's House by Linda Tulchinsky

Grandma Lucy lives in a partial brickhouse Her family gathers to celebrate Christmas, Easter & Thanksgiving. Grandma loves to decorate for the holidays and would love your help. This is a laser cut kit. The roof & brick is engraved so no measuring and cutting. Wood floor and wallpaper are included as are some furniture kits.

Class Fee: \$129

Class Fee: \$104

Class Fee: \$99

Class Fee: \$164

Class Fee: \$104

Minimum Skill Level: Intermediate 1/4" scale

T2 –Assorted Desserts by Carolyn McVicker

Come celebrate winter by having a dessert party. Students will make a Bundt cake with flowers or strawberries in the center, pound cake, strawberry-kiwi tart, strawberry trifle, rainbow cake (they've been around for a long time), marble cake, assorted berry bombe, and cream filled ginger snaps. Not pictured is a baked Alaska. The grater is the student's to take home.

Minimum Skill Level: Beginner 1" scale

T3 – Arts & Craft Settle by Shannon Moore

This settle is modeled after one designed by L & J.G. Stickley in the early 1900's. The top rail features a graceful curve as do the interior portions of the arms. The settle can be used with or without the simple cushion. (There will be a selection of fabrics to choose from.) This version will be built from pre-cut cherry. Its size is approximately 4" long x 2" deep by 3" high. Class time will be used for final fitting, shaping and assembly along with making cushion.

Minimum Skill Level: Intermediate 1" scale

Wednesday Classes

W1 – Snow Queen by JoAnne Roberts

Students will dress the Snow Queen in an elaborate costume made of white silk shantung. She will be wearing 3 petticoats to make her full skirt stand out. The bottom of her skirt will have a pleated flounce. Various silver trims, white lace, fur, and rhinestones will adorn her skirt. Both her bodice and collar will be finished in a combination of white lace, silver trims, silver beading and rhinestones. Her bell sleeves will be trimmed in fur. Students will have a choice of hair color, plus which doll strikes their fancy. They will make her necklace and a silver crown will be provided to complete her outfit.

Minimum Skill Level: Intermediate 1" scale

W2 –Sewing Chest with Marquetry Quilt Pattern by Pam Boorum

Construct this sewing chest from cherry lumber with a quilt pattern interpreted in contrasting woods. The pattern pieces will be pre-cut and ready for assembly and application to the lid. Students will use a table saw to cut the parts for the box and base, step by step. Finally, they will apply the hinges to complete their chest.

Minimum Skill Level: Beginner/Intermediate 1" scale

W3 – Magic of the Drill Press-Beginner by Tom Walden

This is a true tips and techniques workshop. Emphasis is on drill press techniques for beginners and intermediate, but students will also cut/shape wood for a table project with inlays. They will learn to cut perfect circles, molding, dados, rabbets, inlays, mortises and tenons on a variety of drill presses. They will also learn better productivity and wood prep/finishing techniques. Students will also learn the techniques of pin routing to make their project. Instructor will provide all drill presses and supplies. Please bring a camera for drill press setup memories.

Minimum Skill Level: Beginner/Intermediate 1" scale

W4 - Furnishing your QS House by Cindy McDaniel

Class Fee: \$44

Class Fee: \$150

This class will furnish your 3-room quarter scale home. Cindy will bring a variety of coordinating fabrics to select from. The bed will be stained and glued to save time in class. Students will also be given a complete set of un-finished pieces to take home to use with their own fabrics.

Minimum Skill Level: Intermediate 1/4" scale

W5 – Thatched Roof Cottage by Sue Ann Ketchum

Class Fee: \$164

Students will assemble and thatch this quaint cottage in either ½" or ½" scale. The thatched roof is a unique feature of this structure. Furniture kits are included to make a settle, wood stove, prep table, bed, and trunk. There will be some accessories included as well.

Minimum Skill Level: Intermediate \(\frac{1}{2}\)" or \(\frac{1}{4}\)" scale



Pre-Convention Workshop Registration



Workshop registration opens on May 2, 2022

All registrations postmarked on or before that date will be considered first-day arrivals.

~ No refunds after July 15, 2022 ~

MONDAY, AUGUST 29, 2022 (8:00 a.m. - 5:00 p.m.)

1st Choice: #	Title			Fee \$
2 nd Choice: #	Title			Fee \$
3 rd Choice: #	Title			Fee \$
	TUESDA	Y, AUGUST 30, 2022 (8	:00 a.m. – 5:00 p	<u>o.m.)</u>
1 st Choice: #	Title			Fee \$
2 nd Choice: #	Title			Fee \$
3 rd Choice: #	Title			Fee \$
	WEDNESD	OAY, AUGUST 31, 2022	(8:00 a.m. – 5:00) p.m.)
1st Choice: #	Title			Fee \$
2 nd Choice: #	Title			Fee \$
3 rd Choice: #	Title			Fee \$
PLEASE make <u>SEPAR</u>	RATE CHECKS	payable to NAME 2022 Inc	dy National for <u>EA</u>	CH of your first choice selections.
	<u>.</u>	<u>ONE PERSON PER FOR</u>	RM, PLEASE	
METHOD OF PAYMENT:	☐ Check	☐ Money Order	☐ Visa	☐ MasterCard
Name		Emai	<u> </u>	
Address			Phone	e()
City		St	ate	Zip
IF YOU ARE USING A CHAR	RGE CARD:			
Card #				Exp Date
Signature (required if using cha	arge card)			

Workshops are filled on a first come, first served basis according to time of arrival of registration forms. First-day arrivals (all those *postmarked* on or before **May 2nd** regardless of order received) will be registered first. *May 3rd* postmarks will be second-day and processed next, etc. If there are more first-day postmarked registrants than space will allow, those registrations will go to a lottery. If your first choice is full and you have indicated other choices, you will be registered in your next choice if space is available, otherwise you will be put on a waitlist for that first choice. Fee adjustments will be made if necessary. If you are placed on a waiting list, your check will be held. If you do not get into the wait-listed workshop, your check will be returned or shredded following the Convention.

Please mail to: NAME 2022 Indianapolis Convention • PO Box 69 • Carmel, IN 46082

Winter Wonderland - Registered Workshops

1-Day Workshop • Thursday • 7:30 a.m. - 11:45 a.m.

TH3 - Christmas Tree Pop-Up Shop



TH1 - A Winter Garden by Sally Manwell 1/4" Scale • \$70

by Kim Carlson 1/4" Scale ● \$64



TH4 - Fine Tuning Finishes by Bradley Meinke
1" Scale • \$49









by Carolyn McVicker 1/4" Scale • \$79

TH6 - 1-1/2" Ballerina in a Frame by Pat Boldt 1/2" Scale ● \$89

Winter Wonderland - Registered Workshops

1-Day Workshop • Friday 7:30 a.m. - 11:45 a.m.











F1 - Katiya' Corner by Ginger Landon-Siegel 1" Scale ● \$72




F2 - Winter Wonderland by Karen Benson 1/4" Scale • \$99



F3 - Pastel Sweet Shelf by Carl Bronsdon 1" Scale• \$109



F4 - Cookie Cuttersby Pete Boorum
1" Scale ● \$74



F5– Tobacco Baskets by Charrita Teague 1" or 1/4" Scale ● \$44





F6 - Winter Wonderland Gingerbread House by Betinha Murta
1" Scale• \$144





Registered Workshops

September 1 – 2, 2022 Thursday (September 1) and Friday (September 2) 7:35AM – 11:45AM



Class Fee: \$70

Class Fee: \$79

Class Fee: \$64

Class Fee: \$49

Class Fee: \$79

Thursday Classes

TH1 – A Winter Garden by Sally Manwell

Have you made a beaded tree before? If you haven't, here is a small tree to try your hand at beading. If you have, here is another craft to add to your miniature skills. We will bead a tree and a small bush. They will look like they are covered in ice. The scene has a fence and a birdbath that we will cover with "snow and icicles" and add a pile of snow to finish the scene. The scene will be housed in an acrylic box 2 ½" x 2 ½" x 5 ½". There is enough room to add a figure or an animal of your own.

Minimum Skill Level: Beginner 1/4" scale

TH2 – Shaker Blanket Chest by Shannon Moore

The perfect place to store those blankets to keep everyone toasty warm is in this blanket chest. The shaker design features a pin hinged flip-up top, with a deep drawer underneath. The side and front aprons feature graceful arches to make the "feet". This blanket chest is made from precut cherry pieces. Class time will be spent doing final fitting and assembly, including pin hinging the top. Approximate size is $3\frac{1}{2}$ long x $1\frac{3}{4}$ deep x $2\frac{3}{4}$ high.

Minimum Skill Level: Intermediate 1" scale

TH3 - Christmas Tree Pop-Up Shop by Kim Carlson

This little Christmas Tree stand is part of the Mini Cousins Pop-Up shop series. It is a special edition workshop that will include the pop-up shop, tree stands, wreaths, and Christmas décor. Everything shown in the photo is included, with a few extra surprises on the day of class.

Minimum Skill Level: Beginner 1/4" scale

TH4 – Fine Tuning Finishes by Bradley Meinke

Bradley L. Meinke, IGMA artisan, will be sharing a variety of specialized finish techniques. He is the owner of Purple B Emporium and is known for a variety of decorative painted finishes and aged-to-perfection miniature pieces. The student will leave with a finished project and a complete packet of pictures and tip sheets on what is learned in the class. The class will boost the confidence of the student who wants to add more sophisticated finishes to their work. Be prepared to have fun and learn a lot of artisan secrets!

Minimum Skill Level: Intermediate 1" scale

TH5 – Quarter Scale Breakfast by Carolyn McVicker

It's a snowy, blustery winter morning and you can't wait to go out and play in the soft white snowflakes falling from the sky. But wait! First you have to have a good breakfast to get you started. What better way than a cup of coffee, assorted pastries, grapefruit halves, waffles and a plate of bacon, sunny side up eggs, toast with jelly & fruit. This is a breakfast meant to keep you warm while you're outside playing, working or just watching the snowflakes fall.

Minimum Skill Level: Intermediate ¼" scale

Winter Wonderland · NAME 2022 Convention · Indianapolis, IN

TH6 -1-1/2" Ballerina in a Frame - Pat Boldt

Come and play dolls with me! I will teach you how to dress a 1-1/2" China painted porcelain doll. She is wearing a full tutu and a gold crown. I will talk about wigging small dolls as you wig your own doll. She is displayed in a beautiful picture frame. Please bring small sharp scissors, tweezers, needle, and white thread. 9 1/4" x 3" x 7"

Minimum Skill Level: Beginner ½" scale

Friday Classes

F1 - Katiya's Corner by Ginger Landon-Siegel

For generations, Katiya's ancestors were known for their beautiful painted pieces of folk art. The pieces filled the family home and her very special place, each item treasured for its unique beauty and memory of who created it. The Folk-Art style, while similar, varies by location capturing the ambience of the region. Join Ginger for a fun filled class creating these colorful folk-art pieces reflective of Norwegian Rosemaling. She will demonstrate basic brush strokes and shading techniques used to create the scrollwork and flower designs. Students will build the larger shelf and assemble the fan shaped chair, painting the imprinted back with the paint colors of your choice. They will also learn a dimensional texturizing technique for use on the preprinted wall plaque designs, small horse, decorative shelf and Katiya's own picture. This simple technique gives printed paper the appearance of actual painted pieces, opening up a wide variety of possibilities. Class will include a 20/0 Ultra Mini Liner brush as well as some unusual "tools" that can be used for this and other miniature projects.

Minimum Skill Level: Beginner 1" scale

F2 - Winter Wonderland by Karen Benson

What will I decorate my Winter Wonderland Shop Kit with?? Snowflakes, snowmen & penguins are just a few ideas for this winter theme kit. On the side of Winter Wonderland, there is a shelter to store all of your outdoor décor & toys. The exterior of the shop is finished to look like a log cabin (no you are not going to glue on strips individually) and the exterior trims are painted a delicate misty blue. Everything is included to finish as shown, including the sign, snowflakes & snowflake wallpaper.

Minimum Skill Level: Intermediate 1/4" scale

F3 –Pastel Sweet Shelf by Carl Bronsdon

In this half day class, students will assemble a pastel-hued shelf of candies and sweets, including jarred candies, a pale green cake topped with pink roses, heart shaped sugar cookies suspended from pink ribbons, a candy cone of lollipops, and a plate of multicolored macarons. The laser cut shelf is lined with a pink striped paper, and has a paper chair, some antique paper cards and assorted candies for decoration. Students will assemble and paint the shelf, fill the glass candy jar, (all fimo parts will be pre-made), decorate the cake and macarons, create the candy cone, lollipops and pink roses, decorate the heart sugar cookies and learn how to create the paper chain. Some at-home work may be necessary for completion.

Minimum Skill Level: Beginner/Intermediate 1" scale

Class Fee: **\$89**

Class Fee: \$72

Class Fee: \$99

Class Fee: \$109

F4 - Cookie Cutters by Pete Boorum

A winter wonderland would not be complete without warm cookies. Students will truly start from scratch on this set of cookie cutters. From an array of forms and strips of tin, they will bend the tin into the various shapes, which will then be soldered to hold that shape. Along the way, students will make a good-sized pastry board, a cookie sheet and a set of tongs! Sugar cookies or gingerbread? That will be their decision at a later time; but yes, their cookie cutters will be able to produce polymer clay cookies.

Minimum Skill Level: Beginner/Intermediate 1" scale

F5 – Tobacco Baskets by Charrita Teague

Class Fee: \$44

Class Fee: \$74

Students will be given basket making splints/supplies, jigs and all the basic supplies to complete the three baskets as shown. These baskets would look great as décor in a winter scene or any scene.

Minimum Skill Level: Beginner 1" or ¼" scale

F6 – Winter Wonderland Gingerbread House by Betinha Murta

Class Fee: \$144

Betinha will teach how to work with cold porcelain. Students are going to make a beautiful gingerbread house, full of cookies. They will learn how to color the clay, how to ice the cookies and how to decorate the gingerbread house.

Minimum Skill Level: Beginner 1" scale



Registered Workshop Registration

Workshop registration opens on May 2, 2022

All registrations postmarked on or before that date will be considered first-day arrivals.

~ No refunds after July 15, 2022 ~

Thursday, SEPTEMBER 1, 2022 (7:30 a.m. - 11:30 a.m.)

1 st Choice: #	Title			Fee \$	
2 nd Choice: #	Title			Fee \$	
3 rd Choice: #	Title			Fee \$	
	<u>Friday, S</u>	EPTEMBER 2, 2022	<u>(7:30 a.m 1</u>	1:30 a.m.)	
1 st Choice: #	Title			Fee \$	
2 nd Choice: #	Title			Fee \$	
3 rd Choice: #	Title			Fee \$	
PLEASE make <u>SEP</u>	PARATE CHECK	S payable to NAME 2022	? Indy National	or <u>EACH</u> of your first choice selection	ons
		ONE PERSON PER F	ORM PLEASE		
METHOD OF PAYMENT:	☐ Check	☐ Money Order	☐ Visa	☐ MasterCard	
Name			Email		
Address			Pho	ne ()	
City			State	Zip	
IF YOU ARE USING A CH	IARGE CARD:				
Card #				Exp Date	
Signature (required if using	charge card)				

Workshops are filled on a first come, first served basis according to time of arrival of registration forms. First-day arrivals (all those *postmarked* on or before **May** 2nd regardless of order received) will be registered first. *May* 3rd postmarks will be second-day and processed next, etc. If there are more first-day postmarked registrants than space will allow, those registrations will go to a lottery. If your first choice is full and you have indicated other choices, you will be registered in your next choice if space is available, otherwise you will be put on a waitlist for that first choice. Fee adjustments will be made if necessary. If you are placed on a waiting list, your check will be held. If you do not get into the wait-listed workshop, your check will be returned or shredded following the Houseparty.

Please mail to: NAME 2022 Indianapolis Convention • PO Box 69 • Carmel, IN 46082



Theme Luncheons



Friday, September 1, 2022 Noon - 1:30 PM

TLF1 – How I Sculpt Porcelain Dolls by Fern Vasi

\$164

I will tell you all my secrets of how I learned to sculpt porcelain dolls. I have been creating them for over 40 years now. I will answer questions and give you a very special hand-carved doll.

TLF2 -Using Paper Punches to Make Fimo Items by Carolyn McVicker

\$159

I will explain and demonstrate to the attendees how to use paper punches and items used by scrap bookers to make various food items, such as sandwich slices, cookies, and other non-food items such as cupids, dolphins, cats, dogs, etc. while using polymer clay (they can also be used with cold porcelain). The attendees are only limited by his/her imagination. You will receive a beautiful gold-trimmed one-inch scale party stand filled with finger sandwiches, assorted pastries, and fruit; as well as 2 paper punches.

TLF3 - Antiques in Miniatures by Bradley L. Meinke

\$114

The student will receive an 1inch painted sled finished in the signature finish of the artisan Bradley L. Meinke. He is a recognized IGMA artisan who specializes in decorative and aged finishes. The topic of discussion will be tips and discussion of how to add realism to your collection or vignettes. The attendee will receive a complete packet of information.

<u>Saturday, September 2, 2022 12:15 PM - 1:45 PM</u>

TLS1 – My Life in Miniatures by Pete Acquisto

\$164

Pete will discuss his life making miniatures for the last 42 years. Then a question and answer time. After the talk everyone will receive a surprise limited edition silver miniature piece in 1/12 scale made by Pete especially for the luncheon.

—SATURDAY THEME LUNCHEONS CONTINUED ON OTHER SIDE—

Theme Luncheons - Saturday, September 2, 2022 12:15 PM - 1:45 PM continued

TLS2 – Polymer Clay Pastry Making in Miniature by Carl Bronsdon Have you ever looked at a tray of miniature pastries and wondered, "How do they do that? It looks good enough to eat!" Learn some of the tricks of the trade of working with polymer clay to create miniature pastries, including types of clays, adding texture, color mixing, and just what is that whipped cream stuff? Included will be a booklet with favorite tools and other tips from over 30 years of working with polymer clay. Your gift will be a tray of wonderfully detailed miniature pastries, demonstrating some of the skills covered in the presentation, as well as drawings for some fun extra goodies as well!

TLS3 – Christmas Eve at the North Pole by Ginger Landon-Siegel

\$148

Have you ever imagined what Christmas Eve at the magical place simply known as the North Pole would be like or where it would be if it existed? Whether you are talking about one of the eight locations that claim to be the true North Pole for Santa and his elves or the actual geographical location claimed by several explorers as the North Pole, there are stories and tales to be told. Share with me a cup of hot chocolate, with or without marshmallows, some cookies and sweets, as we unravel the mystery and share in the joy of this fantasy filled place. An assortment of surprise little gifts will accompany your special gift: my version of Santa's magical workshop village, complete with all the activity you would associate with Christmas Eve at the North Pole – just add a sprinkle of location imagination!

TLS4 – The Story of Fur by Rachelle Spiegel

\$114

What do you need in a Winter Wonderland to keep warm? The universal answer through human history has been fur. Join me in following the twists and turns of fashions through the years that began with primitive man needing protection from the elements. The luxurious coats of a wide variety of animals have been used by the elite aristocratic classes and the mercantile classes as a sign of status. Technological advancements in the treatment of furs made fur available to the masses and by the 20th century was a booming industry. We will take a quick tour with photos and some miniature examples of the varied styles that have utilized this beautiful, natural material. Your gift will be an Edwardian set of a fur scarf, muff and hat.



Theme Luncheons



We will begin processing theme luncheon registrations May 2, 2022.
All registrations received on or before that date will be considered first-day arrivals.

~ No refunds after July 15, 2022 ~

FRIDAY, SEPTEMBER 2, 2022 Noon - 1:30 p.m.

1st Choice: #	Title			Fee \$
2nd Choice: #	Title			Fee \$
3rd Choice: #	Title			Fee \$
	SATURDA	AY, SEPTEMBER 3, 202	2 12:15 p.m. – 1:45	5 p.m.
1st Choice:#	Title			Fee \$
2nd Choice: #	Title			Fee \$
3rd Choice: #	Title			Fee \$
PLEASE make <u>SEPAR</u>			-	ACH of your first choice selections.
METHOD OF PAYMENT: [ONE PERSON PER F	.	□ MasterCard
METHOD OF TATMENT.	_ Oncor	□ Money Order	□ VISa	Masteroard
Name			_Email	
Address			Phone (_)
City			State	Zip
IF YOU ARE USING A CHAR	GE CARD:			
Card #				Exp Date
Signature (required if using cl	harge card)			

Luncheons are filled on a first come, first served basis according to time of arrival of registration form. First-day arrivals (all those received on or before May 2nd regardless of order received) will be registered first. May 3rd arrivals will be second-day and processed next, etc. If there are more first-day arrivals than space will allow, those registrations will go to a lottery. If your first choice is full and you have indicated other choices, you will be registered in your next choice if space is available. Fee adjustments will be made if necessary. If you are placed on a waiting list, your check/card info will be held. If you don't get into the wait-listed workshop & paid by check, your check will be returned following the Convention.

Please mail to: NAME 2022 Indy Convention • PO Box 69 • Carmel, IN 46082



NAME Museum Open House August 31st 11-4



Join us for an open house Wednesday, August 31st from 11:00 to 4:00 and enjoy a leisurely walk through the NAME Museum where you will see some beautiful artisan pieces. You won't want to miss the centerpieces and souvenirs from past Conventions and Houseparties and over 170 plus Academy of Honor members displays. Ever wonder what the offices look like? This is a perfect opportunity to see just where Kim and Barb work every day. Have a cookie and lemonade on the porch before heading out to explore Carmel.

After visiting the NAME Office wander around the Carmel Arts and Design District and visit the Museum of Miniature Houses (only a block and a half from the NAME Office) http://museumofminiatures.org/. Enjoy the wonderful art galleries stroll down Main Street to see all the life size statues, like the WWII sailor kissing his girl goodbye or the man sitting on the bench reading his newspaper, and visit the many specialty shops throughout the district.

Visit the Carmel Arts and Design Districts website at http://carmelartsanddesign.com/ to see all that Carmel has to offer or enjoy lunch at a variety of restaurants.

Transportation will not be provided. If you know anyone who will be driving to the convention, ask for a ride into Carmel and the NAME Museum. Share an Uber or Lyft to the house.

We look forward to seeing you in Indiana.

Roy Moore, President and the NAME Board of Trustees

Directions from Hotel: Take I-465 N and Keystone Parkway to E 136th Street/E Smokey Row Road in Carmel. Take exit 6C from Keystone Parkway (20 minutes /16.6 miles). Continue on E 136th Street to N Rangeline Rd. (3 minutes/1 mile). NAME house address is 130 N. Rangeline Rd., Carmel, IN.



Thursday Evening Workshop "Winter Solitude"







Join us for a great project that is a detailed Ice Fishing Shack familiar to many of our northern state residents! It will be offered in ¼" scale for \$70 and 1" scale for \$99 and will include a complete and detailed kit for you to enjoy. "Winter Solitude" was conceived and spearheaded by Taryn Reece, along with Scott Reece, Robin and Shawn Betterley.

Included in the project are a cozy stove, complete with wood storage unit and stovepipe with an adorable bed to dress with charming linens and a toasty blanket. Included also is a colorful patterned banner which adds to the charm of the interior décor. The weathered walls and tin roof are accented by painted trim on the door, window and skylight. Thursday night project participants who complete a kit in one scale will have an opportunity to purchase the kit in the other scale as well. Many of our wonderful dealers will have wintery items to accessorize your ice-fishing shack for sale on their tables!

Help support the NAME organization we all love by joining us Thursday night and adding this wonderful ice-fishing shack to your collection. Better yet, you can order another kit if you can't decide which scale you prefer.

Sign up now so you don't miss out! Deadline July 10, 2022! We will not accept sign ups after this date! For questions, please contact Nancye Claypool at johnson.nancye@gmail.com ______ "Winter Solitude" Thursday Evening Workshop Deadline to Register is July 10, 2022 ONE FORM PER PARTICIPANT, PLEASE **☐** 1" Kit for \$99.00 Registration Scale and Fee: \[\frac{1}{4}\] Kit for \$70.00 **Extra Kit Scale and Fee:** 1/4" Kit for \$70.00 1" Kit for \$99.00 Total Enclosed \$ (Only one extra kit per registrant, no exceptions) METHOD OF PAYMENT: Check Money Order Visa MasterCard Name _____ Email _____ Street Address Phone () City/State/Zip IF YOU ARE USING A CHARGE CARD: Charge Card # _____ Exp. Date _____ Signature

Please make a SEPARATE CHECK payable to "NAME 2022 National Convention" and send to: NAME Indianapolis 2022 Convention, PO Box 69, Carmel, IN 46082



Care Giver



Do you travel with a care giver? If so, NAME welcomes your care giver to Indianapolis. Your care giver can deliver you to any convention activity and pick you up afterwards. However, the care giver is not permitted to be seated at any meals or workshops. The care giver is welcome to assist you in the sales room, exhibit room, during round tables and the garage sale but is not permitted to shop.

If you will be bringing your care giver, please return or email the completed form below to the address below no later than **June 10, 2022.**

Please complete the form below and send to:

NAME 2022 Indianapolis Convention PO Box 69 Carmel, IN 46082



Meal Guest



Would you like your non-registered friend who travels with you to join you for the 3 main meals? NAME welcomes one guest to accompany you to our Opening Luncheon, Saturday evening Banquet and Sunday morning Brunch. Single meal attendance is not available.

You may sign your guest up to attend these meals for \$159.00. This fee is based on what each member pays in meal fees at registration, plus the fee the hotel is charging us for each meal, the gratuity for the meals, the per capita fee and a badge.

Meal guests are not granted entry into theme luncheons or any other convention activities. Meal Guests are not eligible to receive any committee gifts, door prizes, souvenirs or centerpieces. Your guest will be issued a colored "Meal Guest" badge by the steering committee which must be worn to gain entry to the banquet room and it will be included in your registration packet when you arrive in the registration area in Indianapolis.

If you wish to include ONE guest, please return or email the completed form below, along with a payment of \$159.00 to the NAME Office no later than <u>June 10, 2022</u>. To avoid a \$25 cancellation fee, the cancellation deadline is <u>July 15, 2022</u>.

Please complete the form below and send to:

NAME 2022 Indy Convention PO Box 69 Carmel, IN 46082 317-571-8094

	317-571-8094		
	Cost \$159 Meal Guest		
Registered Attendee Name			
Email			
City	State	Zip	
Phone ()	Cell: ()		
Meal Guest Name			
Special Seating Requirements (su	ch as a walker or wheelchair)		
Special diet requirements (Circle On	ne) Diabetic, Gluten Free or Other		
1 0	es: I wish to be seated at a table par a second set of (different than my overpate. Yes No.	1 0 0	ole exchang

Send form and payment to: NAME 2022 Indy National, PO Box 69, Carmel, IN 46082



Advanced Table Seating



We know that many of you are traveling together or plan to meet friends from all over the world at the convention and would like to sit together for the meal functions. It is our goal to accommodate your seating preferences. When you fill out this form, please be sure that everyone you list agrees to this arrangement and that no one is part of another seating group. Please send only one form per group. The maximum number is 8 per table; however, you do not have to fill a complete table. One of the 8 spaces will be designated for the hostess. You may choose your own table hostess by having the hostess complete the Table Hostess Form and by indicating that she would like to be the hostess for your group. Otherwise, a hostess will be provided for each table. If you have no seating preference, please indicate that on this form or there will be on-site seating registration where you can choose a table that still has available spaces once you arrive.

The Saturday night table favors and gift exchange have become a tradition. The **table favors** should have an approximate value of \$5. If you wish to participate, you should bring one favor for each of the 7 other people at your table. If everyone at your table participates, you will receive 7 favors in return. The **gift exchange** items should be valued at approximately \$10 to \$15. You bring only one exchange gift. If you bring a gift, you will receive a gift. Both exchanges are entirely optional.

Please return this form by <u>June 10, 2022</u>, to:

Jean Ellsworth 111 E. Circle Drive Mason, OH 45040

Or email form to: jellsworth@fuse.net

Seat 1			_ Seat 5			
Seat 2			Seat 6			
eat 3	ostess/Host		Seat 7			
Гable Туре (CIRCLE one)					
• •	CIRCLE one) No Exchange	1/144" Scale	1/4" Scale	1/2" Scale	1" Scale:	No preference
	,					•
Name	No Exchange		Email			



Door Prizes



Door prizes are a wonderful part of any convention, especially if there are enough for everyone to receive one. Isn't it delightful to hear your number called and realize you're about to receive an unexpected gift?

With that in mind, we are asking for your help, along with your club members and other mini friends to donate a door prize(s).

The guidelines are simple:

- 1. Door prizes do not need to be theme related and can be in any scale.
- 2. The value of each door prize should be between \$10 and \$50.
- 3. Door prizes should be unwrapped and identified with your name and address.
- 4. Think of door prizes as a gift that you would be proud to give, and thrilled to receive.

Please complete and return the form below by <u>June 10, 2022</u> to be recognized in our Souvenir Book. (You are welcome to still donate after this date, but it won't be recognized.) Mail this completed form to:

Kristie Norman

1950 E US Highway 24 Wabash, IN 46992 260-782-8013

If you would like more information about door prizes, call Kristie at: 260-782-8013 or email at: kristie@normanscountrycreek.com					
	Please do not return this form to the NAME O	ffice. Send to address above			
Yes, I will be a doo	r prize (s) contributor for the 2022	Winter Wonderland Nat'l Convention			
JameEmail					
Address	dress Phone				
City	State	Zip			
Approximate value of door	prize:				
Description/number of door	r prizes (please include scale):				
	I will bring the item(s) to	the houseparty.			
1	I will ship the item(s) to the above a	address by June 10, 2022 .			



Exhibits



We invite you to exhibit your miniatures in the exhibit room during the National Convention "Winter Wonderland". Please plan to bring your houses, room boxes, domes, furniture, vignettes, shops and any other imaginative settings you have created. (Exhibits cannot be for sale nor can they be shown as an example of the exhibitor's work with the intent of the exhibitor to solicit orders).

We would like to keep your exhibit in place until the end of Sunday's public day hours. However, requests may be made for early removal after public day hours end on Saturday, for those leaving immediately after the Sunday brunch. The exhibit room will be locked when closed. Volunteer monitors will be present during viewing times. We will provide table covers and electrical power, but you must supply your own heavy duty extension cords and any special portable lighting, risers or draping if needed.

Please complete the form below (one form per exhibit; form may be copied for additional exhibits) and mail by <u>June 10th, 2022</u> to the Exhibits Chairman (Applications after <u>June 10th, 2022</u> are accepted on a space available basis):

Ellen Grinstead Yunker

2100 Alta Avenue, Apt. 1 Louisville, KY 40205

Exhibits

Name:	E-Mail:
Street Address:	City/State/Zip:
Phone Number (Home)	(Cell)
Title of Exhibit	
	in)
Scale: 1"1/2"1/4" 1/144 th Other Size:	Width across front Depth Height
Is this exhibit part of a group/club project or exhibit? Yes_	No
If yes, name of group/club	
Exhibit made by	
Do you require electricity? Yes No (Bring you	r own heavy duty extension cord, labeled with your name.)
Do we have your permission for chairman or committee to re	move cover for photographing? YesNo
I need to remove my exhibit after public day hours on Saturday	ay. YesNo
**I understand that I must be registered for the convention	to contribute an exhibit! Initial here
responsible for loss or damage to miniatures placed on dis), its staff and members of the convention committee shall not be splay in the exhibit room. I understand that I will sign a liability I deliver my exhibit(s).
Signature	Date



Gold Star Volunteers



The Gold Star Volunteer Program allows you to earn a gold star pin for **volunteering a minimum of two hours during the houseparty.** If you volunteer for multiple jobs, it will be greatly appreciated, but you will be given only one gold star pin. Please consider being a part of the houseparty 'behind the scenes workforce' by completing and returning this form to be a gold star volunteer. *If you prefer a volunteer job that allows for sitting, please check the appropriate line on the form below.* First timers are not only welcome, but are encouraged to volunteer, as this is a great way to meet other miniaturists. Remember to check the enclosed houseparty schedule to determine your availability. Your volunteer schedule will be included in the packet you receive at registration; however, if you include your email address, we will confirm your volunteer assignment in advance. Please return your form by **June 10th**, **2022**, so that you can be formally acknowledged. However, we will accept forms up to and at registration.

Please complete the form below and send to: Ginger Anderson

515 E Carefree Hwy #113 Phoenix, AZ 85085 **ginmini@gmail.com** (623) 385-6193

----- Please **do not** return this to the NAME Office. Send to address above. ------

Gold Star Volunteers

Name	Em	ail			
Address	Phone ()				
Cell: ()	City	State Zip			
Expected arrival date	Expected de	parture date			
I am available to work these days/times					
Please number in order of prefe	rence:				
Sales Room	Exhibit Room	Operations			
Silent Auction	Mini Swap	Houseparty Helpers			
Registered Workshops	Pre-Convention Workshops	Garage Sale			
Hospitality Room					
Please choose for me – wh	erever you need me. n:an early birda night owl				
I am willing to work more	than 2 hours! Please assign m	e to a job where I can work seated.			
	(see next page for job d	escriptions)			

WHAT DO GOLD STAR VOLUNTEERS DO?

Exhibit Room - Assist in checking in exhibits and placing them for display during the hours designated for exhibit room set up. Monitor the exhibit room during open hours to prevent handling of exhibits. Assist in checking out exhibits at the end of the houseparty.

Garage Sale - Hand out bags during the sale and assist people with their purchases. Assist after the sale with clean-up.

Hospitality Room - Make other attendees feel welcome. Assist the hospitality room chairman with other tasks as needed.. Demonstrate the "make it and take it" project if there is one.

Houseparty Helpers - Assist at the registration table to accept donations. Assist in set up of houseparty helpers and their ticket boxes during the hours designated. Monitor the houseparty helpers during open hours to prevent handling of houseparty helpers. Assist with boxing up donations and preparing them for distribution prior to the Saturday night banquet. Assist in distributing houseparty helpers to winners.

Mini Swap – Help set up room for swap. Help set up bags for swap. Assist with checking in participants.

Operations - Help set up workshop rooms, as needed, and distributing signage. (This may need to be done in the early morning if rooms are not available the night before). Monitor access to unlocked areas at various times throughout the week. Assist operations chair with other tasks as needed.

Pre-convention and Registered Workshops - Distribute class lists and evaluation forms to each workshop at the beginning of the day and collect evaluation forms at the end of the day.

Sales Room - Monitor sales room during the hours designated for set up to help ensure that only authorized persons gain entrance to the room. Monitor sales room during open hours to deter theft. Provide water and purchase & deliver food for dealers as needed.

Silent Auction. Assist auction chair setting up silent auctions as needed. Monitor bid sheets. Assist with clean up after the auction.



Hospitality



Baby, it's COLD outside!

Leave your skis at the door; take off your coat, boots and mittens and join us in the hospitality room for "snow much fun"!

Cozy up to a table with friends and play cards, start a puzzle, or do a mini word search.

Be sure to use the tickets in your registration packet to visit every day for make and take projects which follow this year's theme.

Other surprises and freebies will also be available as you meet up with old and new friends.

Pam Hospitality Room Chairman





Our Charity: Children's Bureau, Inc.



The Winter Wonderland Committee has chosen the Children's Bureau, Inc. as our charity. This is a great private nonprofit organization providing an array of human services to Indiana children and families since 1851. Children's Bureau, Inc. helps foster children that are aging out of the system to setup their own homes or dorm rooms. Children's Bureau, Inc. runs an emergency temporary shelter for endangered children, runaway and homeless youth and shelter for youth removed from their homes for abuse and neglect.

Your donations help families and children across the state.

In Kind Donations Needed:

- Help to allow a child to start school with the right uniforms, clothes, undergarments, backpacks and school supplies.
- Help provide hygiene items for youth in crisis in our children's shelter.
- Give age-appropriate books and toys to teach parents about healthy interactions with their children.

You will find our Wishlist at https://www.amazon.com/hz/wishlist/ls/20UX-NXLED07WU?ref =wl share

Anything purchased on our Amazon Wishlist can be shipped directly to Children's Bureau!

If you wish to read more about Children's Bureau, Inc. please visit https://www.childrens-bureau.org

Donation boxes will be available in the hospitality room for monetary gifts or any items you bring.

Thank you for your support in making this charity drive successful!





Host/Hostess



You are invited to serve as a host/hostess for "Winter Wonderland." We are looking for friendly, outgoing people who can make others feel welcome. Meals have always been one of the highlights of the NAME Conventions, offering an opportunity to make new friends and get reacquainted with old friends to share our mutual love of miniatures. Meals are fun times packed with good food, favors, prizes, gift exchanges and souvenirs.

We are looking for friendly, outgoing people to act as hosts/hostesses to lead the fun at each table. The job includes:

- 1. You must attend all three meal functions.
- 2. You must attend a brief meeting at least a half hour prior to each meal for directions.
- 3. You will be asked to manage an attendance list and distribute souvenirs which will be at your table.
- 4. You will greet each guest at your table, introduce them to each other, and make them feel welcome.
- 5. You must have a good time and smile a lot.
- 6. After the meal, you personally must return the attendance sheet, and souvenirs & gifts for table mates who did not attend the meal, to the Host/Hostess Chairperson. *This is critical for Operations to confirm who the remaining souvenirs and gifts should be shipped to or held for.* We appreciate your assistance in making our houseparty a success!

All Hosts/Hostesses will receive a Gold Star Volunteer Pin. If you would like to sit with a group of your friends and serve as a Host/Hostess, please return the "Advanced Table Seating" form along with this form.

If this sounds like something you would like to do, please complete the form below & return by June 10th, 2022 to:

Jean Ellsworth 111 E. Circle Drive Mason, OH 45040

	Or email forn	n to: <u>jellswo</u>	orth@fuse.net	
	Please do not send this form to	the NAME O	fice. Send to address above	
	Ho	st/Host	ess	
	I would like to serve as a Host/Hos	tess for W	inter Wonderland. I pi	refer to host:
	1" table ½" table	1/4" ta	ble 1/144" t	table
	Table with no exchange gifts	/favors	No preference	
Name		Em	ail	
Address	C	ity	State	ZIP
Home Phone		_ Cell _		
I ha	ve previously served as a hostess		I have not served	d before
	This is the first Convention, or Ho	ouseparty I	have attended: Yes	No



Houseparty Helpers



The Houseparty Helper Committee for **Winter Wonderland** would like to invite you to join us by contributing a Houseparty Helper. Houseparty Helpers are always a big part of the Saturday night banquet fun, *and* a big part of funding for the fun we're having!

Houseparty helpers are items, any scale, valued at \$150 or more and can be donated by an individual, club, or business. The Houseparty Helper Committee welcomes whatever items you'd like to donate but would especially appreciate something theme related.

If you wish to participate and be recognized in the souvenir book, please return or email the completed form below, along with a picture of your donation, to Lynn Jensen no later than <u>June 10</u>, 2022.

Please complete the form below and send to:

Lynn Jensen/ Houseparty Helper Chair 5345 S. Butterfield Way Greenfield, WI 53221

414-405-0815 **L2B2LYLJ@aol.com**

----- Please do not return this form to the NAME Office. Send to address above. -------

		House	eparty Helpe	ers
Name			Email	
Street Address	SS			
City			State	Zip
Phone ()		Cell ())
Description_				
	I will bring the hel	lper to the Housepa	arty.	
	NO	OTE: please deliver in	an appropriate box f	for transport home
	I will ship the help	oer to Lynn by <mark>Jun</mark>	<u>e 10, 2022.</u>	
	Does your	helper include a c	over?	[] Yes
	Is your he	lper electrified?		[] Yes
	Scale []1"	[] 1/2"	[] 1/4"	[] 1/144" [] Other
	Length	Height	Width	



Mini Swap



For those of you who are new to the idea of a mini swap, it is an activity in which you swap miniatures that you have made for those that others have made. First, you must decide in which scale to participate. You may participate in more than one scale, but only once in each scale. If you wish to join in the fun, please complete this form and mail it to the address below by <u>June 10th</u>, <u>2022</u>.

When you come to the houseparty, bring 21 labeled, identical unwrapped items with you. These should be completed items (no kits or printies please) and should be something that everyone, including you, would be happy to receive. Furthermore, the item should be of a value of at least \$5 each. 20 of your swaps will be used in the mini swap and the remaining item will become part of a houseparty helper. Pack each item in clear containers or bags (to be able to see that all items are the same) as compactly as possible and make sure your container can be closed or sealed. We don't want anything to fall out during the swap. Please label each one with your name, address and e-mail, so other participants will know who made the item. All swaps must be turned in by the last noted time on the schedule for participation.

Your swap items will be counted as you turn them in. Any items deemed to be "printies" or a number less than 21 will be returned to you, which will preclude you from participating in the swap. Please make sure you have prepared the correct number of non-printie, \$5 items. You will be issued a number when your items are accepted, along with a designated time and location to pick up your bag full of goodies. In the end, you will have 20 new surprises to take home!

When you receive your schedule at the registration table, please pay careful attention to the times we will be accepting swaps as well as when you should return to claim your filled bag. If you are late turning in your items, you may miss the chance to participate. Please note that you may not turn in swaps for a friend. All participants must turn in their OWN swaps.

If you have questions, please contact the swap chairman: Katie Ketchum Vitullo, kevitullo@gmail.com.

Please mail or email your completed form by June 10th, 2022, to:

Katie Ketchum Vitullo 1257 Delfield Drive Bethel Park, PA 15102 kevitullo@gmail.com

·----- Please **do not** return this form to the NAME Office. Send to address above. --------

MINI SWAP

Name			Email		
Street Address				Phone ()	
City	State	e Zip	Cell: ()	
	Scale: () 1"	() 1/2"	() 1/4"	() 1/144"	



Roundtables

Application Deadline: May 27, 2022



We invite you to apply to teach a roundtable workshop at the NAME 2022 National Convention in Indianapolis, *Winter Wonderland*. A roundtable workshop is a "make & take" project which, under your supervision, can be completed in 30 minutes or less and costs no more than \$5.00. Each kit is to include an instruction sheet with assembly instructions, a photograph of the completed kit and the instructor's name, address, phone number and e-mail address for student follow-up if needed.

There will be a sale period for all roundtable kits before the actual roundtable workshops begin. A block of time will be set aside in the schedule for you to teach. You will need a helper to sell your kits. The helper may continue selling kits during the workshop time so you can give your undivided attention & instruction to those that have purchased your kit & wish to work on it there. The prototype which you sent with the application will be on display in a locked display case prior to the scheduled roundtable sales time. You will need a second completed sample to display during sales so customers can see what you are selling and then to show your students during the workshop time.

Important to remember:

- Roundtable instructor must be registered and present at the houseparty to teach and sell the roundtable. Cancellation or failure to attend the houseparty voids acceptance as a roundtable instructor.
- In the event you are unable to attend due to a last minute hospitalization or death of an immediate family member, you shall notify the NAME office, the HP chairman and the roundtable chairman if you wish to designate a registered attendee to sell the roundtable kit for you. The designated seller shall be knowledgeable, have all necessary supplies and be prepared to teach the kit. NAME will not be held liable for any money transacted during roundtable sales.
- · The maximum cost of any roundtable shall not exceed \$5.
- · A roundtable teacher may have one item offered in multiple scales or two separate but related items in one scale only.
- Roundtable instructors shall not take orders when they run out of kits. If an instructor runs out of kits during roundtable sales, it is suggested that they take advantage of the *Miniature Gazette* roundtable option and inform their customers that information on ordering their kits will be in a future issue of the *Miniature Gazette*.

Please consider donating your prototype and/or a kit to be placed with the other prototypes to become one of the houseparty helpers. If you are willing to do so, please check the appropriate box on the application form. Your generosity is greatly appreciated.

A finished prototype of the item(s) MUST accompany each application.

Your application and sample must be postmarked no later than May 27. 2022. Mail to:

Barbara Thornton-Hill

160 Starling Circle Grass Valley, CA 95945 650-380-2028 bathca@gmail.com

A fee of \$20 is required by NAME to teach any workshop. <u>If</u> your roundtable submission is accepted, you will receive an agreement form from the NAME office to complete and return with that \$20 fee. **Do not send money now!**

Please do not return this form to the NAME office.

Send to address above.

Application is on the back



2020 Indianapolis National Convention Roundtable Instructor Application

Winter Wonderland
NAME NATIONAL 2022
SOTIS PANNIVERISARY
Indianapolis, IN

Multiple applications are permitted but ONLY ONE SUBMISSION PER FORM PLEASE. Only one submission per person will be selected.

Name	E-mail	
Address		Phone ()
City/State/Zip		
	Please check only ONE line	e below.
I am applying to make/sell the follow	ving kit(s):	
ONE single item/set with no	variations (sets can contain several pie set; or a set of dishes	ces sold together such as a hat & coat set; sofa & chair
Name of kit		Scale:
ONE single item/set in up to Th	HREE different scales (no variation of	color or style permitted).
Name of kit		_
	erent colors or two different styles (suc dark wood or light wood; pansies in ei	h as a toy in either a girl or boy version; a shelf in either ther blue or yellow)
	OR	
TWO items with similarly relat accessories to go on it)	ed themes (such as a seagull or pier p	ilings; a structure or furniture for it;a shelf or
,		
Name of kit #2		Scale:
Cost of Kit \$(\$5 or les	s)	
must provide those items for a reas		E "Basic Toolbox" list in the packet? If so, you g the Roundtable workshop time.
If my Roundtable is accepted:		
Yes, I wish to donate the prototype	I am sending with this application to be	e used as part of the houseparty helper drawing.
No, I will pick up the prototype afte	r the brunch on Sunday. (It will be he	ld in operations.)
☐Yes ☐No I would like to donate	a kit for a houseparty helper collection	n. (It will be picked up before roundtable sales.)
If my roundtable is wait listed:		
☐Yes, I still wish to donate the protot	ype I am sending with this application	to be used as part of the houseparty helper drawing.
No. I will nick up the prototype after	er the brunch on Sunday (It will be be	ld in operations)



Mega Roundtables

Winter Wonderland
NAME NATIONAL 2022
SOTH A MOUNT DEARY
Indianapolis, IN
SEPTIMBER 1-4

Application Postmark Deadline: May 27, 2022

We invite you to apply to teach a mega roundtable workshop at the NAME 2022 National Convention in Indianapolis, *Winter Wonderland*. A mega roundtable workshop is a "make & take" project which, under your supervision, can be completed in 2 hours or less and costs no more than \$10.00. Each kit is to include an instruction sheet with assembly instructions, a photograph of the completed kit and the instructor's name, address, phone number and e-mail address for student follow-up if needed.

There will be a sale period for all mega roundtable kits before the actual workshops begin. A block of time will be set aside in the schedule for you to teach. You will need a helper to sell your kits. The helper may continue selling kits during the workshop time so you can give your undivided attention & instruction to those that have purchased your kit & wish to work on it there. The prototype which you sent with the application will be on display in a locked display case prior to the scheduled Roundtable sales time. You will need a second completed sample to display during sales so customers can see what you are selling and then to show your students during the workshop time.

Important to remember:

- Mega roundtable instructor must be registered and present at the houseparty to teach and sell the mega roundtable. Cancellation or failure to attend the houseparty voids acceptance as a mega roundtable instructor.
- · In the event you are unable to attend due to a last minute hospitalization or death of an immediate family member, you shall notify the NAME office, the HP chairman and the mega roundtable chairman if you wish to designate a registered attendee to sell the mega roundtable kit for you. The designated seller shall be knowledgeable, have all necessary supplies and be prepared to teach the kit. NAME will not be held liable for any money transacted during mega roundtable sales.
- The maximum cost of any mega roundtable shall not exceed \$10.
- A mega roundtable teacher may have one item offered in multiple scales or two separate but related items in one scale only.
- Mega roundtable instructors shall not take orders when they run out of kits. If an instructor runs out of kits during mega roundtable sales, it is suggested that they take advantage of the *Miniature Gazette* mega roundtable option and inform their customers that information on ordering their kits will be in a future issue of the *Miniature Gazette*.

Please consider donating your prototype and/or a kit to be placed with the other prototypes to become one of the houseparty helpers. If you are willing to do so, please check the appropriate box on the application form on back page. Your generosity is greatly appreciated.

A finished prototype of the item(s) MUST accompany each application.

Your application and sample must be postmarked no later than May 27, 2022 Mail to:

Barbara Thornton-Hill

160 Starling Circle Grass Valley, CA 95945 650-380-2028 bathca@gmail.com

A fee of \$20 is required by NAME to teach any workshop. <u>If</u> your mega roundtable submission is accepted, you will receive an agreement form from the NAME office to complete and return with that \$20 fee. Do not send money now!

Please do not return this form to the NAME office. Send to address above.

Application is on the back



2022 Indianapolis National Convention Mega Roundtable Instructor Application



Multiple applications are permitted but ONLY ONE SUBMISSION PER FORM PLEASE. Only one submission per person will be selected.

Name	E-mail _	
Address		Phone ()
City/State/Zip		
	Please check only ONE li	
I am applying to make/sell:		
ONE single item/set with no varia or a set of dishes)	ations (sets can contain several piec	res sold together such as a hat & coat set; sofa & chair set,
Name of kit		Scale:
ONE single item/set in up to three	e different scales (no variation of co	olor or style permitted).
Name of kit Scales:1"1½"	1/4" 1/144 th other	
ONE single item in two different of dark wood or light wood; pansion	• `	as a toy in either a girl or boy version; a shelf in either
	OR	
TWO items with similarly related accessories to go on it)	themes (such as a seagull or pier p	pilings; a structure or furniture for it; a shelf or
Name of kit #1		
Name of kit #2		Scale:
Cost of kit \$(\$10 or less)		
Does your mega roundtable require	e any supplies not listed on the	e NAME "basic toolbox" list in packet? If so, uring the mega roundtable workshop time.
If my mega roundtable is accepted:		
Yes I wish to donate the prototype I a	am sending with this application to	be used as part of the houseparty helper drawing.
☐No, I will pick up the prototype after t	the brunch on Sunday. (It will be h	eld in operations.)
☐Yes ☐No I would like to donate a	kit for a houseparty helper collecti	on. (It will be picked up before mega roundtable sales.)
If my mega roundtable is wait listed:		
Yes, I still wish to donate the prototyp	pe I am sending with this applicatio	n to be used as part of the houseparty helper drawing.
No, I will pick up the prototype after t	the brunch on Sunday. (It will be h	eld in operations.)



\boldsymbol{A} uction



Wow! Are you ready for another fun and exciting auction??

There will be silent auctions scheduled during the pre-convention part of the week, and there will be a silent auction on Friday evening, with several live auction items.

Imagine all the fun of bidding for that very special item that you have always wanted, and then actually winning a miniature you can't live without!

Join us for less "structured", more casual and fun events.

We would love your miniature contribution to the auctions. Check your collection for miniatures you would enjoy donating.

All price ranges are welcome. Remember, the more you donate, the more successful the auctions will be.

Auctions are sponsored by the NAME Board of Trustees and benefit NAME's general fund. Because NAME is a not-for-profit 501 (c) (3) corporation, your donations may be tax deductible to the extent allowed by law. Please consult your tax advisor for details.

Please complete the form below and return to me no later than **June 10**, **2022**

NAME
c/o Rhonda Keef
130 North Rangeline Road
Carmel, IN 46032
minicollector@yahoo.com

	Send it to the address above					
Auction Donation Slip						
Name	Email					
Address	Phone ()				
City	State	Zip				
Description of items(s) I will donate						
Estimated Value \$						

- " I will bring the items(s) to the Convention
- " I will send the items(s) to the NAME Office to arrive prior to June 10, 2022.



Garage Sale



The garage sale committee is looking for donations of good-quality miniatures and miniature-related items for the 2020 National Convention in Indianapolis, Indiana. Accessories, dollhouses/room boxes (new or partially finished), fabric/trim, flooring, furniture, kits, landscaping material, tools, wallpaper, and wood are welcome. Please take a few minutes to check your stash and supplies for items you no longer want or need. Books, magazines, and newsletters will not be handled at the garage sale.

We are expecting a wonderfully whimsical winter spectacular in Indianapolis, Indiana! Please consider donating some of your stash to become someone else's treasure! As for packaging, please roll wallpaper and tie it with yarn/rubber bands or wrap it in Saran wrap (please don't use tape). Please group similar small items in Ziploc bags and bring them and any large items to the convention. If you prefer to mail the items, please send them so they arrive by July 15, 2022 to:

NAME 130 N Rangeline Road Carmel, IN 46032

Whether you are bringing items with you or mailing them, please complete the form below and return it by **June 8, 2022** to:

Katie Ketchum Vitullo 1257 Delfield Drive Bethel Park, PA 15102 kevitullo@gmail.com

If you have any questions about do please contact Katie Ketchum Vitu	onations, or if you would like to help with the garagullo, at kevitullo@gmail.com.	ge sale in some capacity,
Please DO NOT	T return this form to the NAME office. Send to the address abo	ove
	Garage Sale	
Name	Email	
Address	Phon	ne ()
City	State	Zip
Description of treasures I will donate	∍:	
I will mail my donation to the above I will bring my donation to the con	we address (needs to arrive by July 15, 2022)	_
	ale Please fill out a gold star volunteer form.	



Home Improvement Seminars



(Tips and Tricks)

Minis are a fun part of life. There is more to minis than glue and paint. Occasionally, we have questions and don't know where to turn. You know, sometimes you just need to ask an expert. We have lined up a few experts who are not famous designers but they are still superstars at what they do and are willing to share ideas and techniques.

The events are FREE so bring your camera, notebook and pen and join us for the Home Improvement Seminars to learn new techniques and ideas for working with miniatures in a variety of scales. You'll be glad you did.

Home Improvement Seminars Tentative Times:

Friday, September 2, 5:00 – 5:30 &

Saturday September 3, 5:15 – 5:45

The above schedule is subject to change. (Please see the schedule in your arrival packet for exact times and locations)

No registration necessary and attendance is FREE!



Souvenir Book



An ad in the 2022 Name Convention Souvenir Book is a wonderful opportunity to advertise your business, recognize your club, or give a special message to someone. The souvenir book will reach all of the registrants at the 2022 NAME Convention which will be held in Indianapolis, IN. Many attendees save their books for use after the convention, not only to savor memories, but also as a *resource guide* to dealers and supporters.

Ad Rates and Sizes (the first dimension is width, the second is height):

Full Page 7" x 9"	\$70
Half Page 7" x 4½"	\$40
Quarter Page 3½" x 4½"	\$30
Business Card 2" x 3½"	\$20

- Ad must be camera ready; preferably black and white.
- If you are sending the hard copy ad, do not fold, staple or paper clip ad.
- Digital format should be in at least 300dpi jpg, png, press-quality pdf, or tiff. (Other formats ask.)
- Prices are for black and white ads.
- Ad must be received by June 10, 2022.

Feel free to contact Shannon with questions. To reserve your space, send ad, payment, and contract to:

Shannon Moore, Souvenir Book Chair 2179 Amesbury Circle Wellington, FL 33414 561-422-2189

Ad may be submitted in digital format to **shanroy@bellsouth.net**

----- Please **DO NOT** return this form to the NAME Office. Send to address above. -----

2022 Souvenir Book Advertising Contract

METHOD OF PAYMENT: □Check □Money Order (payable to NAME 2022 National Convention)

Name	Email		
Address		Phone ()	
City	State	Zip	
Total Amount Enclosed: \$			
Please indicate ad size: ● ☐Full Page \$70 ●	Half Page \$40 ● Ouarter Page	re \$30 • Rusiness Card \$20	

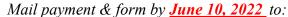


Souvenir Book Special



Each year the souvenir book features a different graphic or graphics that generally go along with the theme of the convention. For a contribution of \$5.00 per item you can add your own name, the name of that someone special, or the name of your club to one of these graphics. Since this year's theme is Winter Wonderland, we've chosen various snowmen for the graphics. It's always a lot of fun to find what graphic has been randomly assigned to your special name along with helping raise money to support the souvenir book. These are samples of some of the graphics that will be used.







Shannon Moore Souvenir Book Chair 2179 Amesbury Circle Wellington, FL 33414



If you have questions, you may contact Shannon by email at <u>shanroy@bellsouth.net</u> or by phone at (561) 422-2189.

------Please **DO NOT** return this form to the NAME Office. Send to address above. ------

2022 Souvenir Book Special

\$5 per item. If you have more than 3, use back of form. *Please print clearly. One name per item please.*

METHOD OF PAYMENT: □Check □Money Order (payable to NAME 2022 National Convention)

Name to be placed on item 1			
Name to be placed on item 2			
Name to be placed on item 3			
Name	Email		
Address_		Phone ()_	
City	State	Zip	
Total Amount Enclosed: \$			



Basic Toolbox List



Here is a list of items you may want to include in your basic toolbox. This is only a suggested list - there may be additional items you want to add or some you may not want to include at all. However, these are generally the things an instructor will expect you to have with you. If you need specific tools beyond this list, your instructor should let you know in advance. Your tool box will evolve over time and reflect your personality as you make your miniature creations.

X-acto knife with #11 blades
Sandpaper (medium/fine)
Small cutting mat
Paint brushes- various sizes & styles
Paint brushes- various sizes & styles
Small spring clamps
Small spring clamps
Tacky Glue
Tacky Glue
Fine point tweezers
Toothpicks
Emery Boards
Glue spreader/old hotel keycards

You may wish to bring a work light and extension cord as hotel lighting isn't always the best for Miniaturing.

Below are additional supplies that you may find are helpful to have:

Steel wool 0000 Rubber gloves Mouse pad Small screw drivers Wire cutters Wood glue Cement for plastic Pin vise and drill bits Container(s) for project Utility knife Plastic "zip" bags Pins, needles, thread Super glue 1" foam brush Wax paper Squaring jig or Legos Damp cloth or wipes Small bar clamps Small T-square or right angle O-tips Miter box & saw or a chopper Ball stylus Black "Sharpie" marker **Band-Aids**

BASIC SKILLS

These are considered the basic skills necessary for a productive, enjoyable workshop experience:

- 1. Use basic tools confidently
- 2. Cut accurately with an X-acto knife
- 3. Read rulers and mark lengths accurately
- 4. Have knowledge of basic glues and how to apply them
- 5. Know how to paint smoothly

When asked to list the skills needed beyond the basic ones, most instructors reply that they would be more than prepared to teach whatever their students do not know how to do. What they would like students to have are some "Opens" – open minds, open hearts, open eyes, open ears and an open -----





Tote Bag



Now that summer is just starting, join us for Winter Wonderland in Indianapolis, Indiana. We invite you to express your talents through your tote bag donations. And remember, we welcome any scale. Please reserve printie type items for submission from our online clubs.

Tote bag favors are small, inexpensive, well-crafted gifts donated by clubs or individuals and given to each registrant. We will be filling 250 Tote Bags. We realize that not everyone will be able to donate 250 items, but we would appreciate a minimum of 100 of any one favor in any scale. We are really trying to give those who registered for a small-scale table, a small scale tote bag. Though the form should be mailed by April 17, 2022, you should plan for your favors to arrive at my address no later than May 30, 2022. This will allow us the time to fill the bags. Please feel free to use your own ideas for favors. Here are a few ideas to help get you started.

Anything you can dream up to enjoy winter, but please, no Christmas:

Afghans, quilts, quilt rack	Tea boxes, tea kettle, tea cozy	Snowflake spinner
Sweater or sweatshirt	Cup of cocoa, tea or coffee	Snowball toss games
Mittens, gloves, hand warmers	Cocoa container	Oil lamps
Hats	Cider	Candles
Scarves	Oranges	Lantern
Ear muffs	Bowl of soup	Wall clock, sconces, shelves
Socks	Coffee cups	Wreaths
Sled	Snowflake cookies	Toy penguins, polar bears, reindeen
Skis	Smores	Wood axe
Ski poles	Graham crackers, chocolate, and	Fireplace accessories: log carrier,
Sled	marshmallows for making smores	log storage holder, pinecone fire
Snow board	Snowman or snowflake towels, soap	starter, fireplace grate, fire poker,
Snow boots	and washcloth	andirons, screen
Snow shoes	Ice or snow sculpture	And of course, any thematic favor
Ice skates	Snow shovel	you wish to create and
Winter coat	Snowman or snowflake flag	donate is appreciated
Chap stick	Snow shovel	

To receive recognition in the souvenir book and to let us know you intend to participate, please complete and return the form below by April 17, 2022 to:

Jenny Yates 13642 North Street Utica, Ohio 43080 (614) 260-5896 or jally5896@gmail.com

----- Please DO NOT send this form to the NAME office. SEND TO THE ADDRESS ABOVE

TOTE BAG FAVORS

Name	E-mail		
Address		Phone ()	_
City	State	Zip	
Description of Favor		Quantity	

Thanks for sharing your time & talent. Tote bag favors must be received at the above address by May 30, 2022.



Area Attractions



NAME Museum & Office: Visit the NAME Headquarters and Museum and see the offices and where the staff works and enjoy the wonderful miniature displays, centerpieces, and souvenirs in the NAME Museum. The office is located in the Carmel Arts and Design District with several art galleries, shops, and great places to eat. Since we will be at the convention hotel the office will be limited on when it can be open so please refer to the enclosed form for information regarding the open house. www.miniatures.org

Museum of Miniature Houses: Visit our museum and allow yourself to be transported into delightful magical miniature worlds. The museum's collection contains over 600 miniatures including room boxes, houses, and exquisite individual items that have been created with painstaking attention to detail. Museum exhibits change each quarter. http://museumofminiatures.org/

Children's Museum of Indianapolis: This is one of the largest children's museums in the world, with interactive exhibits covering everything from archaeology to world cultures to biotechnology, plus extensive toy and dollhouse displays, a working antique carousel (\$1 per ride), and a planetarium. Recent additions include Dinosphere, a multisensory exhibit that combines serious science with kid-friendly interactive exhibits, and Fireworks of Glass, a 43-foot-tall tower of blown glass. You won't want to miss the Thorne Rooms. http://www.childrensmuseum.org/

Newfields, A Place for Nature and the Arts. This beautifully landscaped campus is the home of the Indianapolis Museum of Art. This fascinating museum treats visitors to a variety of African, Asian and European works and artifacts. Among its holdings are Native American and South Pacific art, decorative items that date to the 14th century, textiles and rugs, contemporary art, and prints, drawings and photography. The 152-acre campus complex is also home to the Virginia B. Fairbanks Art & Nature Park and Oldfields-Lilly House & Gardens. Restaurants and a gift shop are available. https://discovernewfields.org/

Eiteljorg Museum of American Indians and Western Art: The exhibits displayed in this museum illustrate various aspects of life in America's Wild West. A number of the works bear the names of such renowned artists as Georgia O'Keeffe and Frederick Remington. Some of the displays highlight artifacts chronicling the trials and tribulations of the lives of Native Americans. The souvenir shop includes a number of items that would make a perfect gift for someone special or a great keepsake for yourself. http://www.eiteljorg.org/

Indiana State Museum: Located in White River State Park, this museum brings the past to life with its exhibits on Indiana history, from pre-historic times to present. It also includes displays that explore nature, the arts, science and culture. The facility boasts approximately 300,000 artifacts filling over 40,000 square feet of exhibit space. Two restaurants and a museum shop are also located on the premises. http://www.state.in.us/ism

NCAA Hall of Champions: This renowned attraction honors the joys and pains of the student-athlete. Four theaters help visitors contrive their own definitions of a champion by illustrating the grueling daily lives of various student-athletes. The NCAA Hall of Honor highlights the esteemed character many of the athletes possess and how their strength of character helped them become important leaders. Other attractions include the Wall of Champions and The Turn of the Century Gymnasium. http://www.ncaa.org/hall_of_champions

-Continued on Back-

Indianapolis Motor Speedway Hall of Fame Museum: Inside the Indianapolis Motor Speedway Hall of Fame Museum, guests find 30,000 square feet filled with race scoring equipment, replica garages, trophies, including the Borg-Warner Trophy, and 75 preserved racecars. Exhibited in chronological order, these winning Indy 500 cars demonstrate how racing has changed through innovation in the past century. After touring this national historic landmark, patrons can also request a tour of the famous oval track. http://www.indianapolismotorspeedway.com/about/35204-Museum/

Conner Prairie Interactive History Park: Located 30 miles northeast of downtown, this restored 19th-century village faithfully reproduces pioneer life between 1820 and 1840. In summer, you can pack a picnic and listen to a concert under the stars as part of the Indianapolis Symphony Orchestra's "Symphony on the Prairie" series. http://www.connerprairie.org/

Lucas Oil Stadium: Completed in 2008, this 63,000-seat stadium has a retractable roof so that fans can enjoy a game no matter what the weather is like. The facility also offers tours, allowing visitors to view the complex even in the off-season. Tours are held on Tuesdays and Wednesdays and usually last an hour. http://www.lucasoilstadium.com

Indianapolis Zoo: Lions, zebras, dolphins, and even polar bears call this place home. With the excellent care they are given and the recreated, though seemingly real, habitats, you will feel as if you are on an adventurous trip to a lush green forest, a stark-dry desert, or in the depths of the ocean. Also, be sure to see the entertaining dolphin show and the zoo's special World of Waters building. http://www.indyzoo.com/

Soldiers' and Sailors' Monument: At 284-feet tall, it is hard to miss this stately monument, which stands in memory of thousands of Indianapolis residents who lost their lives in the Civil War. Visitors to this monument are invited to check it out, literally, from top (where the glass-enclosed observatory is housed) to bottom (in the basement that displays paraphernalia and photos relating to the war). http://www.in.gov/iwm/2285.htm

White River State Park: Located downtown, this popular park bordering the White River was one of the first state parks in Indiana. The grounds are home to the Indianapolis Zoo, three museums, a memorial, amphitheater and an IMAX Theater. The city's minor league baseball team also plays here at the park's Baseball America venue. Open green spaces and waterfront property combined with outstanding views of the city skyline make this an ideal retreat. http://www.10best.com/destinations/indiana/indianapolis/downtown/attractions/white-river-state-park/

James Whitcomb Riley Home: Located in the quaint neighborhood of Lockerbie Square, this popular home was the estate of Indianapolis's own esteemed poet, James Whitcomb Riley. The house was built in the late 19th century and is furnished with antiques indicative of the era. Sightseers and historians are delighted to see the place Riley called home for 23 years. His room still features the writer's clothes and hats as well as an antique pen that he used. http://www.rileykids.org/about/riley_museum/

Benjamin Harrison Presidential Site: America's 23rd president, Benjamin Harrison, came from a long line of important political figures, and this attractive, three-story home affords a glimpse into his life and that of his family. Many of the Victorian-era furnishings adorning the residence actually belonged to Harrison, along with numerous artifacts and personal effects. Today, the sizeable lawn, Centennial Room, and kitchen may be rented for special events. Guided house tours begin on the hour and half-hour at the front door of the museum. The first tour begins at 10am; the last tour at 3:30pm. All tours are guided. http://presidentbenjaminharrison.org/



Hotel Information



Indianapolis Marriott East

7202 East 21st Street Indianapolis, IN 46219

Room rate is \$109 plus taxes and fees To book your reservation, visit the the hotel's reservation page at

https://www.marriott.com/event-reservations/reservationlink.mi?id=1640733531746&key=GRP&app=resvlink

Marriot Hotel amenities include:

- 24 hour fitness center.
- Indoor heated pool and whirlpool
- Wireless internet free in the convention area and basic internet complimentary in rooms
- Skylight Bistro & Wine Bar onsite that is open for breakfast, lunch and dinner
- Skylight Java Center is open for breakfast
- Full service business center

The cut-off date for guests making reservations for the Marriott at the group rate is **Friday, August 5, 2022 at 5:00 PM**. After that date they can no longer guarantee the group rate or room availability.



Directions & Transportation



DIRECTIONS:

I-69

From Fort Wayne/ Muncie/Anderson Take I-69 to I-465 S/IN-37 S. After 7.2 miles, take Exit 44 for I-70 W. Keep right at the fork and follow signs for Exit 89 Shadeland Ave. Turn right on Shadeland Ave., then left at the 1st intersection onto E. 21st St. Hotel is located on your left.

I-74 W

From Cincinnati

From I-74., merge onto I-465 N. After 4 miles, take Exit 44 A for I-70 W toward Indianapolis. Keep right and follow signs for Shadeland Ave. Turn right on Shadeland Ave., then left at the 1st Intersection onto E. 21st St. Hotel is located on your left.

I-74 E

From Champaign, Illinois

From I-74 W., merge onto I-465 N. Take Exit 17 for 38th Street. Turn right onto W. 38th St. After 3.5 miles, take I-65 S ramp on the left. After 5.4 miles, take Exit 112A for I-70 E. towards Columbus, OH. After 4.9 miles take Exit 89 toward I-465/Shadeland Ave. Keep right and follow signs for Shadeland Ave. Turn right on Shadeland Ave., then left at the 1st intersection onto E. 21st St. Hotel is located on your left.

I-65 S

From Chicago

From I-65 S., take Exit 112A for I-70 E. toward Columbus, OH. After 4.9 miles take Exit 89 toward I-465/Shadeland Ave. Keep right and follow signs for Shadeland Ave. Turn right on Shadeland Ave., then left at the 1st intersection onto E. 21st St. Hotel is located on your left.

I-65 N

From Louisville

From I-65 N., merge right at the fork onto I-70 E. Follow signs for I-70 E./Columbus, OH. Take Exit 89 toward I-465/Shadeland Ave. Keep right and follow signs for Shadeland Ave. Turn right on Shadeland Ave., then left at the 1st intersection onto E. 21st St. Hotel located on your left.

I-70 East or West Terre Haute or Columbus, Ohio From I-70 East & West, take Exit 89 for I-465/Shadeland Ave. Turn right on Shadeland Ave., then left at the 1st intersection onto E. 21st St. Hotel is located on your left.

Airport

Take I-70 E. for 13 miles to Exit 89 toward I-465/Shadeland Ave. Keep right and follow signs for Shadeland Ave. Turn right on Shadeland Ave.. then left at the 1st intersection onto E. 21st St. Hotel is located your left.

Downtown

Take I-70 E. to Exit 89 toward I-465/Shadeland Ave. Keep right and follow signs for Shadeland Ave. Turn right on Shadeland Ave., then left at the 1st intersection onto E. 21st St. Hotel is located on your left.

TRANSPORTATION TO INDIANAPOLIS MARRIOTT EAST HOTEL:

Indy Airport Taxi(317) 381-1111

Other Taxi Companies: zTrip (formerly Yellow Cab) (317) 487-7777 or AAA Ambassador Taxi (317) 261-1111

Parking:

All hotel parking is free.